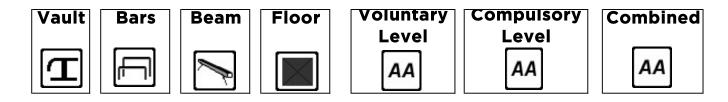
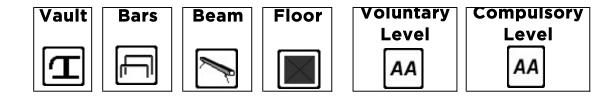
# Women's Artistic British Age Group Champions 2019



### Level 3

No	Name		Club	Team	Comp	VTA		D	UB		D	BB		D	FX		Vol Level		Comp Level			Combined	
46	Ellie	Lewis	Pen-y-Bont			12.900	18	3.2	12.800	2	4.0		4	3.6	12.250	1	50.300	2	65.150	1	=	115.450	1
44	Ffion	Burgum	Wales	L3-Wales		13.200	5	3.2	12.500	4	4.0		2	3.9	12.200	2	50.400	1	62.800	9		113.200	2
43	Millie-Rose	Williams	Wales	L3-Wales		13.375	1	3.1	11.950	8 =	3.4		26 =	3.7	12.100	4	48.225	6	64.925	3		113.150	3
45	lemima	Taylor	Wales	L3-Wales	Level 3	12.925	15 =	3.1	11.350	17 =	3.7		1	3.7	11.900	5	48.925	4	63.150	8		112.075	4
49	Shantae-Eve	Amankwaah	South West	L3-South West		13.200	4	3.3	12.700	3	3.9	9.950 3	35	3.8	11.600	21 =	47.450	14	64.525	5		111.975	5
21	Mercedes	Anderson	Capital Academy		Level 3	13.050	11 =	3.0	11.800	13	4.1	11.000 2	21	3.5	11.500	26	47.350	15	64.600	4		111.950	6
31	Keira	Pedelty	North	L3-North	Level 3	12.400	34	3.1	12.950	1	4.1	10.800 2	26 =	3.5	11.700	14 =	47.850	12 =	63.400	6		111.250	7
6	Aniya	Barrado	East	L3-East	Level 3	13.125	6	3.1	11.950	8 =	3.9	9 11.800	7	3.4	11.650	17 =	48.525	5	61.675	14		110.200	8
3	Esme	Griffiths	East Midlands	L3-East Midlands	Level 3	13.100	7 =	3.3	12.050	5 =	4.0	) 11.050 1	9 =	3.8	11.650	17 =	47.850	12 =	61.900	12	=	109.750	9
48	Ruby	Robinson	South West	L3-South West	Level 3	12.550	28 =	3.0	11.650	15	3.8	3 11.250 1	15	3.4	11.600	21 =	47.050	17	62.575	10		109.625	10
205	Afrinya	Decardi-Nelson	London	L3-London	Level 3	12.675	22 =	3.2	11.850	) 11 =	3.8	3 11.700	8	3.8	11.850	6 =	48.075	9 =	61.500	15	=	109.575	11 =
5	Aaliyah	Manning	East	L3-East	Level 3	12.675	22 =	3.2	11.350	17 =	4.0	0 11.050 1	9 =	4.0	11.250	33	46.325	19 =	63.250	7		109.575	11 =
24	Maria	Le	London	L3-London	Level 3	13.050	11 =	3.0	11.700	14	3.9	9 11.600 1	0 =	3.5	11.750	10 =	48.100	8	60.300	18		108.400	13
23	Gracie-Jane	Prosser	London	L3-London	Level 3	11.475	47	3.0	12.050	5 =	3.6	5 11.150 1	17	3.3	10.900	41	45.575	24	62.050	11		107.625	14
34	Zara	Tonye	North West	L3-North West	Level 3	12.875	19	3.2	10.250	28	4.3	3 10.750 2	28	3.7	11.400	29 =	45.275	25	61.900	12	=	107.175	15
25	Aaliyah	Tamarah Kalume	London	L3-London	Level 3	12.575	25 =	3.2	11.850	) 11 =	3.7	7 11.600 1	0 =	3.8	12.150	3	48.175	7	58.425	25		106.600	16
18	Daisy	Wise	South East	L3-South East	Level 3	12.575	25 =	2.9	12.050	5 =	3.2	2 11.900	5 =	3.6	11.550	24 =	48.075	9 =	58.350	26		106.425	17
8	Elsie	Shepherd	East	L3-East	Level 3	12.525	31	2.9	11.100	19	3.8	3 10.950 2	22	3.6	11.650	17 =	46.225	21	59.950	20		106.175	18
36	Orlaith	Odudu	North West	L3-North West	Level 3	13.100	7 =	2.7	10.450	26	4.0	) 11.250 1	6	3.8	11.850	6 =	46.650	18	59.300	23		105.950	19
35	Mariella	Mapstone	North West	L3-North West	Level 3	13.075	9 =	2.7	9.550	36	3.4	10.750 2	29	3.4	11.650	17 =	45.025	26 =	60.600	17		105.625	20
37	Mia	Hampton	North West	L3-North West	Level 3	12.950	14	2.2	10.100	31 =	3.5	5 11.550 1	3	3.5	11.550	24 =	46.150	22	59.400	22		105.550	21
20	Jessica	Cashman	South East	L3-South East	Level 3	12.725	20 =	2.8	10.950	22	3.2	2 11.600 1	0 =	3.3	11.800	9	47.075	16	57.150	30		104.225	22
47	Рорру	Harris	South West	L3-South West	Level 3	12.375	35 =	2.0	10.000	33	3.4	1 10.850 2	24 =	3.5	11.750	10 =	44.975	28	58.975	24		103.950	23
2	Frances	Stone	East Midlands	L3-East Midlands	Level 3	12.925	15 =	1.5	8.700	46	3.9		_	4.0	11.600	23	43.775	35	59.475	21		103.250	24
13	Corinna	Gooderham	South	L3-South		12.450	32	2.0	9.450	38	3.8	_	30	3.7	11.700	14 =	44.300	31	58.125	27		102.425	25
30	Lexi	Mortimer	Yorkshire	L3-Yorkshire		12.725	20 =	2.2	9.300	41	3.8	3 11.100 1	8	3.6	11.700	14 =	44.825	29	57.000	31		101.825	26
1	Charlotte	Cooke	East Midlands	L3-East Midlands		12.925	15 =	2.3	10.500	24	3.7		4	3.7		27	46.325	19 =	54.975	34		101.300	27
15	Julia	Hornik	South	L3-South	Level 3	12.250	40 =	2.0	9.350	40	3.1		38	3.6		28	42.750	39	57.975	28		100.725	28
39	Lara	Tilyard	West Midlands	L3-West Midlands	Level 3	12.375	35 =	2.3	10.450	25	3.5		11	3.4		36	43.375	38	57.250	29		100.625	29
10	Brooke	Evans	Scotland	L3-Scotland	Level 3	12.350	38	2.9	10.650	23	3.6		33	2.8		46	43.650	36	55.675	33		99.325	30
50	Tahlia	Wyatt	South West	L3-South West	Level 3	13.225	2 =	2.8	10.100	30	3.8		10	3.5		32	44.275	32	54.800	35		99.075	31
38	Grace	Mccollin	West Midlands	L3-West Midlands		12.575	25 =	2.0	9.500	37	2.7	_	16	3.2		42	41.725	40 =	56.275	32		98.000	32
12	Katie	Dobson	Scotland	L3-Scotland	Level 3	12.425	33	3.1	11.400	16	3.1	10.850 2	24 =	3.3	11.000	37	45.675	23	51.250	36		96.925	33

# Women's Artistic British Age Group Champions 2019




#### Level 2

No	Name		Club	Team	Comp	VTA		D	UB		DE	3B		D	FX		Vol Level		Comp Level		Combined	
86	Abigail	Martin	South Devon	Team	Level 2	12.825	1	3.4		1		.850	_	4.9	12.700	2	49,475	1	61.225	5	110.700	1
60	Tiegan	Trafford	Abingdon Gymnastics		Level 2	12.325	6	3.5		2		.950		4.9 5.0	12.400	5	49.475	2	61.750	3 =	110.575	י ר
62	Bethany	Rayment	Robin Hood Gymnastics		Level 2	11.375	26	= 3.2		2	4.9 12				12.350	6	48.625	2	60.700	7	109.325	2
89	Ellen	Symonds	The Norfolk Academy		Level 2	12.075	12	- 3.2				.850		4.9 4.0	12.350	11	48.023	3	61.100	6	109.323	2 4
	Ellie	Cornforth				12.400	13	3.3		7					11.300	24	47.975	4	62.875	0		4
80			Pipers Vale		Level 2		3							4.1		24		10	02.0.0		108.375	S C
72	Morven	Donohoe	Planet Gymnastics		Level 2	11.925	14	3.3		6		.350		4.0	11.800	13 =	45.475	12	61.750	3 =	107.225	6
82	Brooke	Stocker	Horsham Gymnastics		Level 2	12.275	8	3.4		9		.150 1		3.8	12.250	7	47.025	6	60.075	10	107.100	7
55	Sonia	Runcianu	Pinewood Gymnastics		Level 2	12.450	2	3.2	10.600 1	5	3.7 11	.100 12		5.0	13.000	1	47.150	5	59.900	11	107.050	8
81	Grace	Wardley	Pipers Vale		Level 2	11.500	23	_		6		700 32	++	4.0	12.050	9 =	43.900	17	61.900	2	105.800	9
61	Anashe	Rugoyi	Robin Hood Gymnastics		Level 2	12.225	9	2.9	11.600	7	4.2 11	.200 10		4.0	11.800	13 =	46.825	7	58.950	12	105.775	10
88	Рорру	Blair	Tameside		Level 2	11.375	26	= 3.2	10.400 1	7 =	4.3 11	.000 14	4	3.5	11.550	20 =	44.325	15	60.325	8	104.650	11
63	Mia	Bacon	Robin Hood Gymnastics		Level 2	11.400	25	3.4	11.450	8	4.4 11	.500 క	5	3.5	11.600	19	45.950	8 =	58.300	16	104.250	12
54	Amelie	Bowles	Pinewood Gymnastics		Level 2	11.650	21	3.3	10.100 1	9	3.9 10	.750 10	5 = 1	4.2	11.250	25	43.750	18	60.225	9	103.975	13
52	Evie	Breen	The Wire		Level 2	12.375	4	= 3.3	11.000 1	2	4.2 10	.700 18	3	3.6	10.550	31	44.625	14	57.250	19	101.875	14
53	Nyah	Ramanah-Beck	The Wire		Level 2	12.175	12	3.2	10.800 1	3	3.7 8.	900 28	3	3.6	11.050	28	42.925	19	58.550	14	101.475	15
70	Freya	Mccarthy	De Mond Gymnastics		Level 2	11.500	23	= 3.3	10.750 1	4	3.9 11	.250	)	3.5	11.350	23	44.850	13	55.500	23	100.350	16
59	Olivia	Kenny	Abingdon Gymnastics		Level 2	12.375	4	= 2.0	8.700 2	.5	4.2 9.	750 2	5	3.9	11.700	18	42.525	20	56.050	22	98.575	17
85	Ava	Dealtry	Park Wrekin		Level 2	11.700	19	2.6	9.050 2	2	4.2 8.	400 3	5	3.8	11.800	13 =	40.950	24	57.175	20	98.125	18
57	Ella	White	Aylesbury Gymnastics		Level 2	11.275	28	2.3	8.450 2	7 =	4.5 10	.600 19		3.5	11.800	13 =	42.125	21	55.325	24	97.450	19
79	Phoebe	Cameron	City of Glasgow GC		Level 2	10.650	32	2.6	7.500 3	4	4.5 8.	550 34	4	3.6	11.200	26 =	37.900	32	58.800	13	96.700	20
66	Lauryn	Connor	Phoenix Gymnastics Club		Level 2	6.175	33	2.5	8.100 2	9	4.2 11	.300 8	3	4.1	12.450	4	38.025	31	58.525	15	96.550	21
65	Zoe	Robinson	Capital Academy		Level 2	11.750	18	2.6	9.600 2	0	4.3 10	.750 10	5 = 1	3.8	12.050	9 =	44.150	16	52.225	27	96.375	22
76	Ava	Macfarlane	City of Glasgow GC		Level 2	11.825	16	1.9	9.300 2	1	4.0 8.	800 30	) =	3.2	7.750	35	37.675	33	57.400	17	95.075	23
74	Lucie	Denton	Dynamo		Level 2	12.200	11	1.9	7.900 3	1	3.4 8.	800 30	) =	4.5	11.500	22	40.400	26	52.050	28	92.450	24
78	Isla	Mcgregor	City of Glasgow GC		Level 2	11.875	15	1.1	7.400 3	5	3.9 10	.100 23	3	3.7	9.950	33	39.325	28	53.100	25	92.425	25
83	Tabitha	Lees	Horsham Gymnastics		Level 2	0.000	35	= 3.3	12.500	1	4.1 10	.150 22	2	3.8	11.850	12	34.500	35	57.375	18	91.875	26

Combined

AA

# Women's Artistic British Age Group Champions 2019



### Level 4

No	Name		Club	Team	Comp	VTB		D	UB	D BB		D	FX		Vol Level		Comp Level			Combined	
107	Akyra	Rodgers-Plummer	North West	L4-North West	Level 4	13.600	1	= 3.3	13.300 1	3.3 11.800	4	3.2	11.950	2	50.650	1	66.200	1		116.850	1
124	Imogen	Bennett	South West	L4-South West	Level 4	13.600	1	= 3.2	11.950 17	3.5 11.900	3	3.2	11.750	5 =	49.200	2 =	61.125	3	=	110.325	2
116	Millie	Howell	East	L4-East	Level 4	12.850	11	= 3.2	12.100 10	= 3.5 11.300	11	3.3	11.700	7	47.950	6	61.375	2		109.325	3
133	Halle	Cegielski	Wales	L4-Wales	Level 4	12.300	45	3.2	12.800 2	3.1 11.250	13	2.9	11.550	16 =	47.900	7	61.125	3	=	109.025	4
104	Lacie-Brooke	Ferguson	North West	L4-North West	Level 4	12.900	9	= 3.1	12.050 13	3.7 11.000	18	3.2	11.300	29 =	47.250	16	60.725	6		107.975	5
94	Shae	Drysdale	Wolverhampton Gym Club		Level 4	12.950	7	= 3.0	11.750 20	3.8 11.400	8	3.2	11.600	13 =	47.700	9 =	60.050	7	=	107.750	6
90	Chloe	Allen	West Midlands	L4-West Midlands	Level 4	13.600	1	= 3.1	12.450 5	2.9 10.350	34	3.0	11.350	27 =	47.750	8	59.675	12		107.425	7
91	Lily	Dudley	West Midlands	L4-West Midlands	Level 4	12.800	16	= 3.0	12.000 14	= 3.5 11.800	5	3.1	11.450	21 =	48.050	5	59.150	17		107.200	8
92	Skye	Campbell	West Midlands	L4-West Midlands	Level 4	13.500	4	= 2.9	11.350 34	3.5 10.750	25 =	3.4	11.800	3 =	47.400	14 =	59.750	11		107.150	9
114	Darcey	Cross	London	L4-London	Level 4	12.850	11	= 3.2	12.600 3	3.5 12.100	2	2.6	11.050	41	48.600	4	58.250	22		106.850	10
132	Azaria	Karim	Wales	L4-Wales	Level 4	12.750	18	= 2.9	11.800 19	3.3 11.250	12	3.0	11.600	13 =	47.400	14 =	58.800	20		106.200	11
134	Mali	Gleeson	Wales	L4-Wales	Level 4	13.500	4	= 2.9	11.450 30	3.4 11.200	14	3.1	11.550	16 =	47.700	9 =	58.375	21		106.075	12
99	Cecelia	Canaway	Sapphire Gymnastics		Level 4	12.600	31	= 3.0	12.100 10	= 3.3 10.800	21 =	3.1	11.500	19 =	47.000	18	59.050	18		106.050	13
98	Cassie	Taylor	East Midlands	L4-East Midlands	Level 4	12.750	18	= 3.1	10.050 47	3.2 11.450	6 =	2.9	11.450	21 =	45.700	32 =	60.050	7	=	105.750	14
131	Calli	Bridges	Wales	L4-Wales	Level 4	12.900	9	= 3.0	11.700 22	= 3.7 11.050	17	3.0	11.800	3 =	47.450	13	57.650	26		105.100	15
113	Brooke	Abbott	London	L4-London	Level 4	12.600	31	= 3.1	10.700 42	= 3.2 11.400	9	3.0	11.450	21 =	46.150	27	58.875	19		105.025	16
112	A'Sheerah	Marshalleck	London	L4-London	Level 4	12.750	18	= 3.3	11.250 37	= 3.4 8.350	48	3.5	11.200	35 =	43.550	44	60.975	5		104.525	17
122	Alana	Stephens	South West	L4-South West	Level 4	12.750	18	= 3.2	12.200 7	= 2.8 10.650	29	3.1	11.250	32 =	46.850	20	57.400	27		104.250	18
130	Rose	Glassbrook	North	L4-North	Level 4	12.500	37	= 2.9	11.300 36	3.4 10.800	23 =	3.2	11.600	13 =	46.200	25 =	57.925	24		104.125	19
102	Tanya	Dipu	South East	L4-South East	Level 4	12.400	40	= 3.2	11.150 40	3.3 10.800	21 =	3.1	11.700	8 =	46.050	29 =	58.000	23		104.050	20
127	Claire	Smith	North	L4-North	Level 4	12.750	18	= 3.2	10.750 41	2.5 8.850	46	3.1	11.700	8 =	44.050	43	59.800	10		103.850	21
100	Isla	Stocker	South East	L4-South East	Level 4	12.750	18	= 3.2	11.500 27	= 3.4 11.100	15	2.0	8.850	48	44.200	42	59.400	13		103.600	22
126	Olivia	Munro	Yorkshire	L4-Yorkshire	Level 4	12.600	31	= 3.2	11.900 18	3.4 10.700	28	3.2	11.500	19 =	46.700	21 =	56.325	29		103.025	23
135	Lilla	Krueger	Scotland	L4-Scotland	Level 4	12.600	31	= 2.7	11.200 39	2.7 9.900	41	3.1	11.450	21 =	45.150	39	57.800	25		102.950	24
128	Rose	Cole	North	L4-North	Level 4	12.600	31	= 2.9	11.450 31	= 3.2 10.250	36	3.1	11.150	37	45.450	35 =	57.150	28		102.600	25
120	lleesa	Edwin	Colchester Gymnastics		Level 4	11.250	49	2.9	12.000 14	= 2.8 7.150	49	2.9	10.950	43	41.350	48	59.325	14	=	100.675	26
138	Mairead	Weir	Scotland	L4-Scotland	Level 4	12.350	42	= 2.6	10.500 44	3.0 9.450	43	2.9	11.050	39 =	43.350	45	55.425	31		98.775	27
111	Jadesola	Olayemi	South	L4-South	Level 4	12.750	18	= 3.1	11.350 35	3.1 9.750	42	3.0	10.750	45	44.600	41	53.950	32		98.550	28
129	Katie	Cox	North	L4-North	Level 4	12.450	39	2.9	11.250 37	= 3.4 10.750	25 =	3.3	11.550	16 =	46.000	31	33.950	33		79.950	29